# PRISM Moving & Handling Transfer & Repositioning Solutions





Moving, Handling and Bathing Solutions™



### Prism Multiglide Sheets

The Prism range of multi-directional glide sheets have excellent sliding ability and can be used for many different purposes. The low friction materials slide easily enabling them to be used for repositioning patients in bed and on chairs or to assist with the fitting of garments and slings.

Available in 6 sizes to facilitate a variety of applications.

#### Washable Multiglide Sheets

- Tubular design
- Colour coded tags for ease of size identification
- Low friction to both inner and outer surfaces prevents incorrect use by carers
- Machine washable and quick drying
- Can be spot cleaned

| Product Code | Description             | Size A x B (mm) | Material Colour |
|--------------|-------------------------|-----------------|-----------------|
| PM-MGBLUE    | Multiglide - Blue Tag   | 400 x 400       | Blue            |
| PM-MGRED     | Multiglide - Red Tag    | 1000 x 710      | Blue            |
| PM-MGBROWN   | Multiglide - Brown Tag  | 700 x 720       | Blue            |
| PM-MGGREY    | Multiglide - Grey Tag   | 1100 x 800      | Blue            |
| PM-MGGREEN   | Multiglide - Green Tag  | 1350 x 1000     | Blue            |
| PM-MGPURPLE  | Multiglide - Purple Tag | 720 x 2000      | Blue            |



### Prism Flat Sheets

#### Washable Flat Sheets – with and without handles

Flat Sheets are used as an aid for repositioning and moving clients.

- Supplied in pairs
- Machine washable and quick drying
- Can be spot cleaned
- Handles conveniently placed on three sides of the sheet (handled product only)

⚠ NOT to be used as a lifting aid.

#### **Extension Pull Straps**

Pull straps are provided as a pair to attach to a flat sheet to provide additional reach across a bed/trolley when transferring laterally between two surfaces. To be used with a full length transfer board.

#### With Handles

| Product Code | Description                    | Size A x B (mm) | Material Colour |
|--------------|--------------------------------|-----------------|-----------------|
| PM-FSH0      | Flat Sheet with Handles – FSH0 | 1400 x 710      | Blue            |
| PM-FSH1      | Flat Sheet with Handles – FSH1 | 2000 x 710      | Blue            |
| PM-FSH2      | Flat Sheet with Handles – FSH2 | 2000 x 1000     | Blue            |
| PM-FSH3      | Flat Sheet with Handles – FSH3 | 2000 x 1400     | Blue            |
| PM-EPS       | Extension Pull Straps (pair)   | 750 x 25        | Blue            |

#### Without Handles

| Product Code | Description                      | Size A x B (mm) | Material Colour |
|--------------|----------------------------------|-----------------|-----------------|
| PM-FS0       | Flat Sheet without Handles – FS0 | 1400 x 710      | Blue            |
| PM-FS1       | Flat Sheet without Handles – FS1 | 2000 x 710      | Blue            |
| PM-FS2       | Flat Sheet without Handles – FS2 | 2000 x 1000     | Blue            |
| PM-FS3       | Flat Sheet without Handles – FS3 | 2000 x 1400     | Blue            |



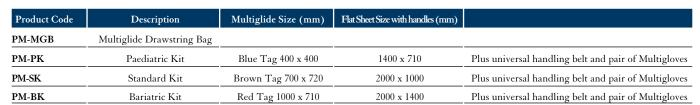


### Prism Multibag

A drawstring bag for the transportation of slide sheets. Available as an individual bag or as part of a handling kit.

#### Kits include:

- Multiglide sheet
- Pair of flat sheets with handles
- Universal handling belt
- Pair of Multigloves





### Prism Patient Specific Glide Sheets

The Prism range of patient specific glide sheets are designed to help reduce cross infection as they are assigned to one patient and disposed of after use.

#### **Patient Specific Multiglide Sheets**

- Tubular design
- Low friction coating ideal for sliding
- Easy to insert underneath patients
- Colour coded tags for ease of size identification

NOT to be washed.

| Product Code  | Description                 | Size A x B (mm) | Material Colour |
|---------------|-----------------------------|-----------------|-----------------|
| PM-PSMGBLUE   | P/S Multiglide – Blue Tag   | 400 x 400       | Yellow          |
| PM-PSMGRED    | P/S Multiglide – Red Tag    | 1000 x 710      | Yellow          |
| PM-PSMGBROWN  | P/S Multiglide – Brown Tag  | 700 x 720       | Yellow          |
| PM-PSMGGREY   | P/S Multiglide – Grey Tag   | 1100 x 800      | Yellow          |
| PM-PSMGGREEN  | P/S Multiglide – Green Tag  | 1350 x 1000     | Yellow          |
| PM-PSMGPURPLE | P/S Multiglide – Purple Tag | 720 x 2000      | Yellow          |



### **Patient Specific Flat Sheets**

The flat sheets are used as an aid for repositioning and moving clients.

- Supplied in pairs
- Low friction nylon sheets
- Ideal for use in ambulances and hospital beds

⚠ NOT to be used as a lifting aid.

⚠ NOT to be washed.

| Product Code | Description        | Size        | Material Colour |
|--------------|--------------------|-------------|-----------------|
| PM-PSFS0     | Flat Sheet – PSFS0 | 1400 x 710  | Yellow          |
| PM-PSFS1     | Flat Sheet – PSFS1 | 2000 x 710  | Yellow          |
| PM-PSFS2     | Flat Sheet – PSFS2 | 2000 x 1000 | Yellow          |
| PM-PSFS3     | Flat Sheet – PSFS3 | 2000 x 1400 | Yellow          |



### Prism One Way Glide Sheets

The Prism range of one way glide sheets help a patient maintain a good sitting position and allows repositioning on a chair or bed.

The one way glide will only slide in the direction of the arrows which are clearly labelled on the sheets.

#### One Way Glide Sheets

- Helps prevent a patient sliding forward in a wheelchair/day chair/bed
- Aids the repositioning of a patient into a good sitting position
- Available as tubular sheet or single sheet

| Product Code | Description                  | Size A x B (mm) |
|--------------|------------------------------|-----------------|
| PM-OWGT6043  | One Way Glide Tube – Chair   | 600 x 430       |
| PM-OWGT7360  | One Way Glide Tube – Bed     | 730 x 600       |
| PM-OWGS7043  | One Way Glide Single – short | 700 x 430       |
| PM-OWGS14043 | One Way Glide Single – Long  | 1400 x 430      |







## Prism Multimover<sup>TM</sup> – Patient Repositioning System

The Multimover<sup>™</sup> can be used by either a single carer or 2 carers to re-position a client higher up the bed. To be used in conjunction with a slide sheet / pair of flat sheets.

Made from a 2.3 m strap with handles that slide through a padded section to prevent shearing on the clients skin.

Easily fitted to a metal frame bed for single carer to use or used on all beds when being used by 2 carers.

| Product Code | Description | Size mm   | Material Colour |
|--------------|-------------|-----------|-----------------|
| PM-MM        | Multimover  | 2300 x 75 | Blue            |















### Prism Handling Belts

The Prism range of handling belts help carers perform assisted manoeuvres and transfers.

#### Prism Universal Handling Belt

- One size fits all handling belt 2 section belt
- Accommodates 20" 57" / 500 1440mm waist sizes with the use of an extension piece
- Maintains both front and side loops at any extended length
- Can be surface cleaned with a 75% alcohol based solution

| Product Code | Description             | To fit Waist Size    | Material Colour |
|--------------|-------------------------|----------------------|-----------------|
| PM-BELTUNIV  | Universal Handling Belt | 500–1440 mm / 20–57" | Black           |



#### Prism Comfi Belt<sup>TM</sup>

- Adjustable to fit various size waists
- Padded for increased comfort
- Colour coded binding for ease of size identification
- Vertical and horizontal looped handles to facilitate a safer grip
- Machine washable up to 72°C

| Product Code | Description         | To fit Waist Size       | Material Colour    |
|--------------|---------------------|-------------------------|--------------------|
| PM-CBSMALL   | Comfi Belt – Small  | 560–810 mm / 22"- 32"   | Blue – Red Trim    |
| PM-CBMED     | Comfi Belt – Medium | 710–1150 mm / 28"- 45"  | Blue – Yellow Trim |
| PM-CBLARGE   | Comfi Belt – Large  | 1010–1410 mm / 40"- 55" | Blue – Green Trim  |
|              |                     |                         |                    |





### Prism Multiglove<sup>TM</sup>

Prism Multiglove™ enables carers to facilitate a variety of applications

- Supplied in pairs
- Skin smoothing on profiling beds
- Clothing dressing aid
- Medical dressing application
- Sling application
- Small repositioning tasks

| Product Code | Description | Size (mm) | Material Colour |
|--------------|-------------|-----------|-----------------|
| PM-MGLOVE    | Multiglove  | 500 x 200 | Blue            |





### Prism Limb Lifters

The limb lifters are available as either washable or patient specific and have 2 width options.

Used to support limbs to allow procedures to be completed, i.e wound care, without the carer having to support the limb.

#### Washable Limb Lifter

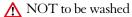
- Supplied with 2 removable washable covers
- Coloured inset loops to aid correct positioning when attaching to a hoist
- Machine washable up to 72°C

| Product Code | Description                       | Pad Size L x W (mm) | Material Colour |
|--------------|-----------------------------------|---------------------|-----------------|
| PM-LL80X1    | Limb Lifter 80mm                  | 600 x 80            | Blue            |
| PM-LL80X5    | Limb Lifter 80mm Box of 5         | 600 x 80            | Blue            |
| PM-LLC80X10  | Limb Lifter Cover 80mm-Box of 10  | 600 x 80            | Blue            |
| PM-LL150X1   | Limb Lifter 150mm                 | 700 x 150           | Blue            |
| PM-LL150X5   | Limb Lifter 150mm Box of 5        | 700 x 150           | Blue            |
| PM-LLC150X10 | Limb Lifter Cover 150mm-Box of 10 | 700 x 150           | Blue            |





### **Prism Patient Specific Limb Lifters**



| Product Code  | Description                                     | Pad Size L x W (mm) | Material Colour |
|---------------|---|---------------------|-----------------|
| PM-LLPS80X10  | Patient Specific Limb<br>Lifter 80mm-Box of 10  | 600 x 80            | White           |
| PM-LLPS150X10 | Patient Specific Limb Lifter<br>150mm-Box of 10 | 600 x 150           | White           |



### Transfer Boards

The purpose of transfer boards is to bridge the gap between two surfaces at a similar height, e.g. wheelchair to chair, bed to chair. Depending on the patient's ability, a transfer can be carried out independently or assisted by a carer.

All products can be wiped clean with soapy water/alcohol/disinfectant with non-abrasive cloth.

#### Etac 3B Board

The board is curved for versatile positioning and facilitates 90° upto 180° transfers.

- 140 kg / 22 stone weight capacity
- Two rubber pads on the underside for increased safety

#### **Curved Glide Board**

The board is curved for versatile positioning and facilities 90° upto 180° transfers.

- 130 kg / 20 stone weight capacity
- Made from high density chip resistant polyethylene
- Curved design for versatile positioning
- Anti-slip pads on the underside of the board for safety
- Convenient hand hold

#### **Q2** Mobility Board

A truly universal transfer board with a maximum working load of 285 kg / 45 stone.

- Inset anti-slip pads on the underside, prevent pad detachment
- Incorporates permanent protection against harmful organisms like MRSA and Chlostridium difficile
- Weight: 1.6 kg

#### Selfglide Board

This board is designed for independent transfers.

- 130 kg / 20 stone weight capacity
- Easily transportable
- Suitable for children
- Durable construction
- Weight: 1.3 kg

#### Etac Dolphin Board

This board is designed for assisted and independent transfers between a wheelchair and a toilet or commode.

- 150 kg / 23 stone weight capacity
- Cut outs on each side of the board accommodates a side transfer from a self propelling wheelchair
- Light weight yet rigid
- High friction coating on the underside to help keep it in position























| Product Code | Description       | Size (mm) |
|--------------|-------------------|-----------|
| 1TB          | 3B Board          | 765 x 225 |
| CURVG/B      | Curved Glideboard | 680 x 210 |
| Q2           | Q2 Mobility Board | 750 x 338 |
| H210A        | Selfglide Board   | 500 x 210 |
| DOLPHIN      | Dolphin Board     | 380 x 680 |

### Transfer Boards

#### **Etac Butterfly Board**

This board is ideal for bare skin transfers due to the 'wing' – a looped padded slide sheet attached to the board.

- 250 kg / 39 stone weight capacity
- Facilitates smooth and shear free transfers
- Small cut out at each end to fit around a self propelling wheel
- Light weight yet rigid
- High friction coating on the underside for increased safety
- Weight: 1.35 kg
- The 'wing' section is removable for ease of washing or replacement.
- 'Wing' is machine washable to 70°C

| Product Code | Description     |  |
|--------------|-----------------|--|
| B/FLYBR      | Butterfly Board |  |
| LGEWING      | Large Wing      |  |





# Prism Emergency Manual Transfer Systems

Prism Emergency Manual Transfer System is the ideal solution when an urgent evacuation of an injured or disabled person is required.

#### **Prism Evacuation System**

- Safe working load of 190 kg/30 stone
- Adjustable and padded for increased patient comfort and safety
- Has vertical as well as horizontal looped handles to facilitate a safer grip
- Straps are adjustable to accommodate any size of patient
- Can be wiped clean.



#### Prism Patient Transfer System

- Allows a person to be transferred from the floor to another surface quickly
- To be used by a minimum of six people
- Has a safe working load of 190 kg/30 stone
- Consists of a single layer of light weight low friction parachute fabric with three handles along each side
- Can be wiped clean with a 70% alcohol based solution or a good quality propriety sterilising liquid
- Machine washable up to 72°C

| Product Code | Description             | Size W x L (mm) |
|--------------|-------------------------|-----------------|
| PM-EVAC      | Evacuation System       | 620 x 1880      |
| PM-PTS1      | Patient Transfer System | 920 x 1780      |



### Turntables and Swivel Cushion


#### **Turntables**

The Prism range of turntables are used to assist carers and patients in positioning and turning.

A turntable is positioned on the floor as an aid to turn a sufficiently weight bearing person and to keep a patient's feet together when transferring through 90° or more.


### Heavy Duty Turntable

- Virtually maintenance free
- Self lubricating
- Non slip pads on top/bottom surfaces
- Can be wiped clean with soapy water or an alcohol solution



#### Blue Turntable

- Made from a Teflon and Monifil tissue which increases turning control
- Can be wiped clean with soapy water/alcohol/disinfectant
- Available in 2 sizes



#### **Etac Easy Turn Swivel Cushion**

Designed to be sat on to give assistance in getting into and out of a car/bed or for sitting up to a table.

- Breathable and comfortable to sit on
- Slip resistant material on the underside
- Machine washable up to 40°



| Product Code | Description          | Size diameter |
|--------------|----------------------|---------------|
| TURNHEAVY    | Heavy Duty Turntable | 33.5cm        |
| TURNBLUE30   | Blue Turntable       | 30cm          |
| TURNBLUE38   | Blue Turntable       | 38cm          |
| SWIVEL       | Swivel Cushion       | 45cm          |

## Bed Management System

#### Etac 4 Way Glide

The 4 Way Glide allows easy low friction movement to provide a permanent 'on the bed' solution for patients who require frequent repositioning.

- Reduces the incidence of pressure ulcers
- Demands minimal effort from carers
- Ideal for use with four part profiling beds
- Can be used on pressure care mattress
- May be used with a hoist to assist turning
- Top quilt machine washable to 80°C / Nylon sheet can be washed up to 95°C

The complete Way Glide system uses 2 components, a nylon undersheet and a top quilt with either a breathable PU or Cotton surface. When ordering please specify which top quilt is required. Items can also be purchased individually.

|                  | ORDER CODES |                |
|------------------|-------------|----------------|
| Product          | Standard    | Bariatric      |
| Nylon Undersheet | 4WAYNYCOV   | BAR4WAYNYCOV   |
| Cotton Top Quilt | 4WAYQUILT   | BAR4WAYQUILT   |
| PU Top Quilt     | 4WAYQUILTPU | BAR4WAYQUILTPU |









### Body Support Wedge

These provide a firm support for a patient in bed and helps them remain in a required position.

#### **Etac Positioning Wedge**

- Provides a positive non-slip action when used against cotton bed linen
- Made from 100% soft and flame retardant foam
- Supplied with a removable, brushed 100% coated polyurethane non slip cover
- The polyurethane cover can be machine washed up to 80°C
- Bariatric wedge is available (80cm)

| Size (length)    | Order Code | Replacement Covers |
|------------------|------------|--------------------|
| 53cm             | WEDGE53    | WEDGCOVPU53        |
| 80cm (Bariatric) | BARWEDGE80 | WEDGCOVPU80        |



### The principles of safer Manual Handling

#### 1. WIDE BASE of support.

To ensure a stable base of support, your feet should be in a 'step stance' so that you can transfer your weight from one foot to the other. Turn your leading foot in the direction you are going (to prevent twisting). NOSE AND TOES.

#### 2. BEND YOUR HIPS AND KNEES slightly.

This makes best use of your strong hip and thigh muscles. Avoid excessive knee bending.

#### 3. KEEP YOUR SPINE IN ITS NEUTRAL CURVES

Look up and maintain a wide base.

#### 4. KEEP THE LOAD CLOSE

Keep your hands within your base. To achieve this, stand close to the client or consider placing one knee on the bed.

#### 5. LOCK AND ROCK

Use your strong body and leg muscles, not your weaker arm muscles. Tuck your elbows in and transfer your weight from one foot to the other. Ensure that the move is co-ordinated. Plan the move. Use a clear command – READY, STEADY, MOVE.

© Reproduced with the kind permission of LPS Training and Consultancy Ltd.

### Community Care

#### Westholme Division

Westionine Division Unit 4, Jubilee Business Park, Jubilee Way, Grange Moor, Wakefield, West Yorkshire WF4 4TD UK Tel: +44 (0) 844 980 2260 Fax: +44 (0) 844 980 2261

E-mail: info@westholme.co.uk http://www.prismmedical.co.uk

#### Carefree Division

13 - 15 Pennington Street, Hindley, Wigan, Lancashire WN2 3AH UK Tel: +44 (0) 844 980 2266 Fax: +44 (0) 844 980 2267

E-mail: info@carefreelifting.co.uk http://www.prismmedical.co.uk

#### Liftech & Test Valley Division

Unit 42 South Hampshire Industrial Park, Totton, Southampton, Hampshire SO40 3SA UK Tel: +44 (0) 844 980 2272 Fax: +44 (0) 844 980 2273

E-mail: prismsouth@prismmedical.co.uk http://www.prismmedical.co.uk

#### Movement2 Division

Unit 8 The Warren, East Goscote Industrial Estate, East Goscote, Leicestershire LE7 3XA Tel: +44 (0) 844 980 2281 Fax: +44 (0) 844 980 2282 E-mail: mail@movement2.co.uk http://www.movement2.co.uk

#### Long Term Care

Prism Medical UK – Long Term Care Unit 4 Jubillee Business Park, Jubilee Way, Grange Moor, Wakefield, West Yorkshire WF4 4TD UK Tel: +44 (0) 844 980 2260 Fax: +44 (0) 844 980 2261 E-mail: careinfo@westholme.co.uk

http://www.prismmedical.co.uk

Saluss Division Unit 1, Tir Llwyd Industrial Estate, St Asaph Avenue, Kinmel Bay, Rhyl, Conwy LL18 5JZ UK Tel: +44 (0) 844 980 2290 Fax: +44 (0) 844 980 2291 E-mail: helpdesk@saluss.co.uk http://www.prismmedical.co.uk

#### Acute Hospital Care

#### Healthcare Division

Unit 4, Jubilee Business Park, Jubilee Way, Grange Moor, Wakefield, West Yorkshire WF4 4TD UK Tel: +44 (0) 844 980 2278 Fax: +44 (0) 844 980 2279

E-mail: healthcareinfo@prismmedical.co.uk http://www.prismmedical.co.uk

#### APLS Division

Mr La Division Unit 4, Jubilee Business Park, Jubilee Way, Grange Moor, Wakefield, West Yorkshire WF4 4TD UK Tel: +44 (0) 844 980 2275 Fax: +44 (0) 844 980 2276

E-mail: info@assured-pls.com http://www.prismmedical.co.uk

Prism Medical UK has a policy of continual improvement and we reserve the right to change specification of products without prior notice. All sizes quoted are approximate.













